

## REACTOR® 3

Smart Drum-to-Gun Spray Technology Expands Your Business and Improves Profitability





# THERE IS NOTHING LIKE A GRACO REACTOR 3 PROPORTIONER

Experienced contractors know the difference. Graco professional Reactor 3 proportioners are solid investments that perform reliably, year after year.

#### OPTIMIZED SPRAY PERFORMANCE AND RATIO PROTECTION

Fully connected from drum to gun for improved material supply and temperature control which guarantees the best performance.

#### INTUITIVE, ROBUST AND SIMPLE DESIGN

Get more work done with less effort. The touchscreen means easy operation, the system is designed for consistent output, long lifetime and simple maintenance.

#### **INCREASE PRODUCTIVITY AND PROFITABILITY**

Independent hose temperatures control and auto pressure balancing optimizes your productivity for a consistent high yield with less excess waste. Enjoy lower start-up costs thanks to a smaller generator and compressor.

#### ADVANCED CONTROL AND REPORTING FOR PRECISION AND EFFICIENCY

Utilize Reactor Connect and Job log tracking for advanced control and accurate record keeping. Simple automation I/O ensures consistent, high-quality output essential for industrial and OEM applications.



## **GRACO-ONLY SOLUTIONS THAT KEEP YOU SPRAYING**



## THE ONLY FULLY-CONNECTED DRUM TO GUN SYSTEM

- Maximize your benefits and protection with application intelligence
- Help provide professional results for first time sprayers
- Stay on ratio and improve yield with system intelligence



## MAXIMIZE PRODUCTIVITY WITH REMOTE CONTROL AND MONITORING

- Remotely control your machine with the Reactor Connect app
- Easy monitoring and troubleshooting with real-time fleet dashboards
- Streamline your business with job reports and data analytics



#### QUICK CHANGEOVERS TO FINISH JOBS FASTER

- Quickly switch your pump between drums
- Easily move your pump in low ceiling height rigs
- Makes pump rebuilds fast and easy



## EXCLUSIVE ELECTRIC TRANSFER PUMP TECHNOLOGY

- Communicates with the Reactor for improved ratio assurance and yield
- Automatically shuts down when you run out of material
- Monitors inlet pressures and selfadjusts to optimize material feed
- Quiet operation

## **Xcelerator**

#### STRONGER, FASTER TO HEAT, LIGHTER HEATED HOSE DESIGN

- Improved pressure balancing and yield with independent A and B temperature control
- Longer life and improved reliability with new robust hose construction
- Internally or externally heated options to meet all your needs



# FROM START TO FINISH, THE WORLD'S MOST ADVANCED SPRAY FOAM AND POLYUREA SYSTEM

The fully-connected Graco Reactor 3 system is your partner in the field. With connectivity from drum to gun, you can precisely control heat, pressure and material flow for spray applications.



Reactor 3 Elite model with Core Transfer Pumps are necessary to activate Katalyst System Intelligence.

FOR MORE INFORMATION, VISIT GRACO.COM/REACTOR3

# REACTOR 3 ELECTRIC PROPORTIONER

## The First Fully-Connected System From Drum to Gun

Upgrade your rig with a powerful Reactor 3 proportioner, built with advanced capabilities for spray foam and polyurea applications. Reactor 3 is designed to communicate with the entire system to simplify the operator's job, optimize spray parameters and maximize productivity.

#### **ADVANCED ELECTRIC DESIGN**


- Brushless motor for improved pressure/flow performance
- · New temperature control boards for independent hose heat
- · Voltage jumpers for easy changing between voltages
- Robust UL listed electrical hose connectors are color coded and keyed for error proof assembly
- Reactor 3 exclusive: connect with Tier 4 engines for ADM engine diagnostic

#### INDEPENDENT HOSE CONTROL

- Control A and B materials to different temperatures for improved pressure balancing
- · Optimizes yield

#### **REDUCED SIZE**

- · Reduced footprint provides additional room in your rig
- Compact design protects the flow meters and hose connections from being damaged in your rig



PROPORTIONER				SPRAY FOA	M OPTION	s					POLYURE	A OPTIONS		
THOI OITHONEIL	STAN	IDARD		Pl	RO		EL	ITE	STAN	IDARD	Pl	RO	EL	ITE
MODEL	E-20	E-30	E-	-20	E-	-30	E-20	E-30	E-XP1	E-XP2	E-XP1	E-XP2	E-XP1	E-XP2
MOTOR	1.8 HP Brushless	2.5 HP Brushless		3 HP shless		5 HP shless	1.8 HP Brushless	2.5 HP Brushless	1.8 HP Brushless	2.5 HP Brushless	1.8 HP Brushless	2.5 HP Brushless	1.8 HP Brushless	2.5 HP Brushless
MAX FLOW	2 GPM	3 GPM	2 (	GPM	3 (	GPM	2 GPM	3 GPM	1.5 GPM	2 GPM	1.5 GPM	2 GPM	1.5 GPM	2 GPM
MAX PRESSURE	2000 psi	2000 psi	200	00 psi	200	00 psi	2000 psi	2000 psi	3000 psi	3500 psi	3000 psi	3500 psi	3000 psi	3500 psi
PRIMARY HEAT	7 kW Single Block	10 kW Single Block	7 kW Single Block	10 kW Single Block	10 kW Single Block	15 kW Dual Block	10 kW Single Block	15 kW Dual Block	10 kW Single Block		10 kW Single Block	15 kW Dual Block	10 kW Single Block	15 kW Dual Block
MAX HOSE LENGTH	220 ft	320 ft	22	20 ft	32	?0 ft	220 ft	320 ft	220 ft	320 ft	220 ft	320 ft	220 ft	320 ft

#### REACTOR CONNECT

- Real-time dashboard and reports via cellular connectivity
- · Improved cellular antenna
- GPS antenna
- · GPS location available in Reactor Connect
- · Job naming and reporting

## TOUCHSCREEN ADVANCED DISPLAY MODULE (ADM)

- · Large new touchscreen interface
- Intuitive operation and navigation
- · All spray operations from one screen

#### **ISO LUBE PUMP**

- Active ISO Lube system with peristaltic pump
- · Automatic timed circulation improves TSL Life
- Reduced maintenance (No check valves)
- Larger easy-to-change ISO lube bottle

#### **FLUID MANIFOLD**


 Redesigned with side-mounted fluid valves for easier turning and improved control

#### **OVAL GEAR FLOW METERS** (under shroud)

- Verifies fluid ratio
- Provides real-time ratio data: displayed on the ADM and Reactor Connect
- · Accurate for a wide range of fluid viscosities

#### **INLET FILTERS**

- Easy-to-maintain design
- · 2X larger filter area
- Separate temperature and pressure sensors for more accurate temperature readings



# ADVANCED SOFTWARE FEATURES

**Available on Electric and Hydraulic Reactor 3 Models** 

- **Katalyst:** Reactor Intelligence from drum-to-gun. System communication and control that improves performance, ratio and yield. (Requires Elite Reactor paired with Core pumps)
- Auto Pressure Balance: Reactor automatically adjusts temperatures to optimize fluid pressures and maximize yield (Pro and Elite Series only)
- **Supply Pump Shutdown:** Automatically shuts down when you run out of material. Prevents air from entering the system that can cause off-ratio issues. (Requires Core pumps)
- Smart Supply: Automatically monitors and adjusts fluid inlet pressures to compensate for high viscosity (e.g., cold) materials to keep you spraying on ratio (Requires Elite Reactor paired with Core pumps)
- Resistance Control Mode: Accurately monitors and controls hose temperatures without the hassles of fluid sensors and RTD cables
- Power Management: Select desired heater wattage for reduced power consumption (Pro and Elite Series only)
- **Cellular Software Updates:** Automatically stay up to date with the latest Reactor software (Requires Reactor Connect)
- Jog Countdown Timer: Input a cycle count value and have the machine run and shut off after that exact value to assist if precisely flushing the system
- Job Name Tracking: Input a Job Name for summarized job reporting. Reactor Connect Job reports allow you to track spray data for a job spanning multiple days and sprayed with multiple machines.
- Smart Control: Software that monitors inlet pressure and makes adjustments to the motor speed of the Reactor to attempt to prevent off-ratio dispensing, especially in scenarios of high volume output and small pneumatic feed pumps. (Elite Electric Series only)

NEW

# REACTOR 3 HYDRAULIC PROPORTIONER

The Reactor 3 hydraulic proportioners from Graco builds on the robust legacy and performance of hydraulic Reactors, now incorporating advanced features from the electric Reactor 3 platform. Designed for construction applications, including roofing, residential and commercial projects, as well as for in-plant OEM applications, it offers unmatched performance, durability and profitability.

#### FLUID MANIFOLD

 Redesigned with side-mounted fluid valves for easier turning and improved control

#### **OVAL GEAR FLOW METERS**

- Verifies fluid ratio
- Provides real-time ratio data: displayed on the ADM and Reactor Connect
- Accurate for a wide range of fluid viscosities

#### **HORIZONTAL PUMP LINE**

- Positive displacement pumps
- Easy service
- Long life

PROPORTIONER

MOTOR HORSEPOWER

ELECTRICAL SPECS

MODEL

MAX FLOW

MAX PRESSURE

PRIMARY HEAT

MAX HOSE LENGTH

PUMP SIZE

- Smooth changeovers and spray pattern
- Multiple pump sizes for non 1:1 dispensing

#### **INLET FILTERS**

- Easy-to-maintain design
- 2X larger filter area
- Separate temperature and pressure sensors for more accurate temperature readings

#### **NEW HYDRAULIC COOLING SYSTEM**

• Powerful fan to maintain optimal oil temperature for longer oil life

#### **R3 HYBRID HEATERS**

- · Robust heating design
- · Heats materials quickly and efficiently
- Maintains temperature set points at max flow rates

Pictures shown represents an Elite model.

	SPRAY FOA	M OPTIONS		POLYUREA OPTIONS			
PI	RO	EL	TE	Pi	RO	ELITE	
H-30	H-50	H-30	H-50	H-XP2	H-XP3	H-XP2	H-XP3
4 HP	7.5 HP						
230V-1PH, 230V-3PH, 400V-3PH	230V-3PH, 400V-3PH						
30 LBS/MIN	54 LBS/MIN	30 LBS/MIN	54 LBS/MIN	1.8 GPM	3 GPM	1.8 GPM	3 GPM
2000 psi	2000 psi	2000 psi	2000 psi	3500 psi	3500 psi	3500 psi	3500 psi
15 kW Dual Block	20 kW Dual Block	15 kW Dual Block	20 kW Dual Block	15 kW Dual Block	20 kW Dual Block	15 kW Dual Block	20 kW Dual Block
140 cc	140 cc	140 cc	140 cc	80 cc	80 cc	80 cc	80 cc
320 ft	420 ft						

#### REACTOR CONNECT

- · Real-time dashboard and reports via cellular connectivity
- Improved cellular antenna
- · GPS antenna
- GPS location available in Reactor Connect
- Job naming and reporting

## TOUCHSCREEN ADVANCED DISPLAY MODULE (ADM)

- · Large new touchscreen interface
- · Intuitive operation and navigation
- · All spray operations from one screen
- **NEW** Electronic pressure control (Elite models)

#### INDEPENDENT HOSE CONTROL

 Control A and B materials to different temperatures for improved pressure balancing and optimized yield

## **NEW EASY-ACCESS OIL MAINTENANCE POINTS**

 Easy-to-access oil dip stick and oil drain valve simplifies preventive maintenance



## ISO LUBE PUMP

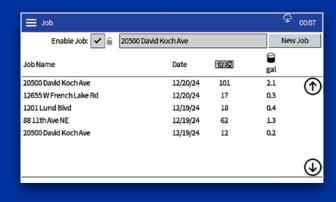
 New larger easy-to-change ISO lube bottle

#### **NEW DIRECT DRIVE HYDRAULIC PUMP**

- Simplified robust design eliminates fly wheel and belt system for reduced maintenance
- Smaller compact footprint
- · Reduced noise
- Increased pressure/flow performance

#### **NEW COMPACT FOOTPRINT FRAME DESIGN**

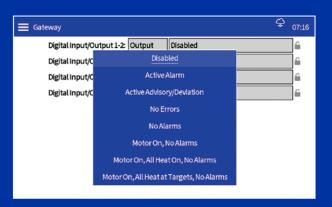
- Reduced footprint provides additional room in your rig
- Compact design protects flow meters and hose connections from being damaged



## **NEW JOB LOG TRACKING**

**Available on Electric and Hydraulic Reactor 3 Models** 

- Save a Job Name with your Reactor data
- When "Job Log" is enabled, the user will be prompted to use the last Job Name or add a new Job Name
- Reactor Connect Job Reports available
- Reports can combine job data even if job was sprayed on different days and with different Reactors



# **NEW GATEWAY FOR OEM APPLICATIONS**

**Available on Electric and Hydraulic Reactor 3 Models** 

- Basic communication for electric and hydraulic R3 systems
- 4 selectable input and output (I/O) options available for PLC or robot applications

#### **Output options:**

- Active Alarm
- Active Advisory/ Deviation
- No Errors
- No Alarms
- Motor On, No Alarms
- Motor On, All Heat On, No Alarms
- Motor On, All Heat at Targets, No Alarms

#### **Input Options:**

- Power On, Motor On, All Heat On
- Power On, Motor Off, All Heat Off
- Power On, Motor Off, All Heat On

**REACTOR 3 TIERS REACTOR 3 OPTIONS** 

## WHICH SYSTEM IS RIGHT FOR YOU?

## **Easy to Upgrade. Add Elite Features Later as Your Business Grows.**

Purchase the Reactor 3 system that makes sense for your business now and add features along the way. The Reactor 3 line allows you to start with a Standard or Pro and upgrade to Elite capabilities at any time.

## **CHOOSE THE REACTOR 3 MODEL THAT BEST FITS YOU**



Touch Screen ADM Brushless Motor (Electric only) Active ISO Lube Pump (Electric only) Data Download (with USB) **Small Recirculation Valves** Simple Y-strainers

#### Software:

- Independent A & B Hose Heat
- · Resistance Control Mode





Larger Heater Options Large Easy-Access Inlet Filters Reactor Connect Cell Module Large Recirculation Valves Drum-Level Dipsticks

#### Software:

- Auto Pressure Balance
- Power Management
- Automatic Cellular Software Updates

### All the features of Pro PLUS...

Katalyst Full System Control Ratio Assurance Inlet Temperature & Pressure Sensors Generator Dashboard Optimized for Core Transfer Pumps

Electronic Pressure Control (Hydraulic only)

#### Software:

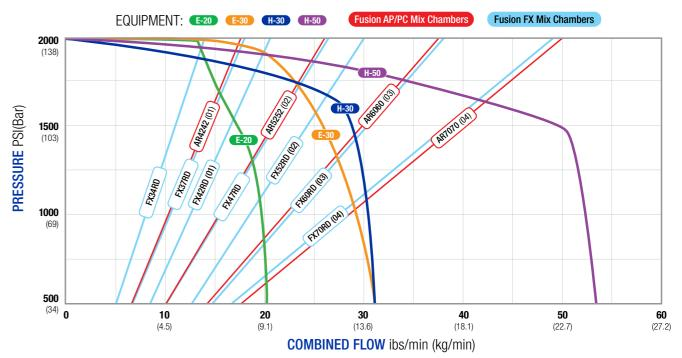
- Smart Control (Electric only)
- · Smart Supply

# **SELECT YOUR PERFORMANCE LEVEL**

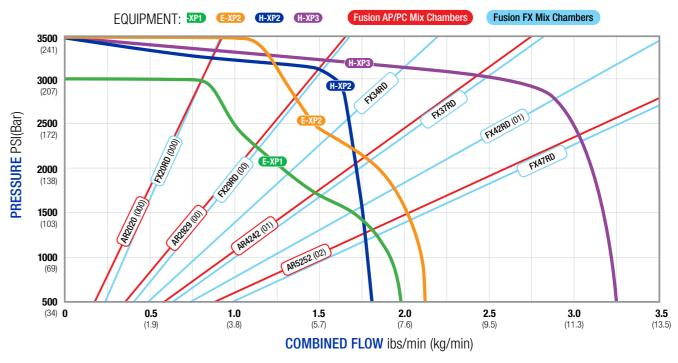
## **Every Business Need is Different**

Reactor 3 has a performance point to meet every business need. Whether you are just starting your business and want a reliable machine at a reasonable price or are an established business looking to expand your capabilities and improve your productivity, we have a machine that will meet your needs.

#### **SPRAY FOAM FLOW CHART**



#### **POLYUREA FLOW CHART**



#### WHAT'S INCLUDED IN EACH PACKAGE:

PACKAGE OPTIONS	STANDARD	PRO PRO	ELITE
EXTERNALLY HEATED HOSE (EH) PACKAGES AVAILABLE	Yes	Yes	Yes
INTERNALLY HEATED HOSE (IH) PACKAGES AVAILABLE	Yes	Yes	Yes
WHIP HOSE LENGTH INCLUDED IN PACKAGES	10 ft Whip in EH packages, 20 ft Whip in IH packages	10 ft Whip in EH packages, 20 ft Whip in IH packages	20 ft Whip
ITEMS INCLUDED IN SINGLE HOSE PACKAGE	Reactor, Whip Hose, 1 -50 ft Hose	Reactor, Whip Hose, 1 -50 ft Hose	Reactor, Whip Hose, 1 -50 ft Hose
ITEMS INCLUDED IN MULTI-HOSE PACKAGES E-20, E-30, E-XP1, E-XP2, H-30 AND H-XP2	Reactor, Whip Hose, 2 -100 ft IH Hoses 4 - 50 ft EH Hoses	Reactor, Whip Hose, 2 -100 ft IH Hoses 4 - 50 ft EH Hoses	Reactor, Whip Hose, 2 -100 ft IH Hoses 4 - 50 ft EH Hoses
ITEMS INCLUDED IN MULTI-HOSE PACKAGES H-50 AND H-XP3	N/A	Reactor, Whip Hose, 3 -100 ft IH Hoses 6 - 50 ft EH Hoses	Reactor, Whip Hose, 3 -100 ft IH Hoses 6 - 50 ft EH Hoses

**ADM TOUCHSCREEN** REACTOR CONNECT

## **TOUCHSCREEN CONTROL**

### **Easier to Control and Access Information**

The new larger interface provides simple touchscreen operations and makes the Reactor easy to operate. All the necessary spray information and control is on one screen, making it intuitive and easy to understand. New setup menus offer more controls than ever for owners and managers to optimize the machine for their business needs.

## REACTOR CONNECT

## **Remote Monitoring is Always Within Reach**

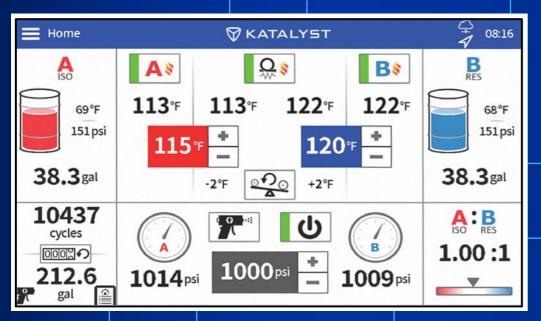
Reactor Connect is designed for both Sprayers and Owners/Managers alike. Use Reactor Connect to track ratios, receive alerts and view data directly from your smartphone. As a result, owners/managers can monitor rigs, access reports, troubleshoot issues from anywhere and get the crew back to work guickly.

#### Independent Hose **Temperatures**

 Hose temperatures will follow the A and B material set points to help optimize your spray pattern and maximize material yield

#### **Inlet Material Intelligence**

• Quickly see temperature, pressure and volume of A and B material remaining



#### A and B Fluid Temperature **Set Points**

- Simplified operations with only two temperature set points
- With independently heated hoses, the A and B materials are heated to your exact A and B temperature setpoints

#### **Ratio Assurance**

 When equipped with flow meters, view real-time ratio performance

## **Reactor**Connect



#### REACTOR CONTROL SCREEN - Reactor Connect App

- Adjust temperature and pressure points
- View drum levels
- Turn heat zones on/off
- · View and reset cycle counter/material usage
- Turn system on/off
- Turn pump on/off
- Toggle between Spray, Park and Jog modes
- View ratio

#### MULTI-SYSTEM DASHBOARD - Reactor Connect App

- Current Reactor status
- Daily "power on" time
- Daily "spray" time
- Daily material usage

#### ONLINE INTERFACE - Reactor Connect Website

- Create user accounts, company profiles and users
- Assign Reactors to your accounts
- Advanced Reactor analytics
- Control access
- GPS location maps
- Automated summary reports
- Customized reporting

## Job Log

- Shortcut to Job Log screen
- User can save Job name with Reactor data

\*Picture shown represents an Elite model.

#### **System Modes**

 Quickly change between Spray, Jog and Park modes with the touch of a button

#### **Auto Pressure Balance**

· The Reactor will automatically adjust temperatures to optimize fluid pressures and maximize yield

#### **GRACO EXPERTS BY YOUR SIDE**

Experienced graco technicians can access your Reactor system and troubleshoot issues for you remotely

#### ADD YOUR DISTRIBUTOR FOR FURTHER HELP

Reactor Analytics is a great tool for analyzing machine performance and quickly diagnosing possible issues. Add your Graco equipment distributor to your Reactor Connect company so they can offer assistance.

## **KATALYST CONTROL FOR REACTOR 3**

## **Helps Eliminate the Largest Causes of Off-Ratio Issues**

Katalyst, the new Reactor 3 software, provides the highest level system intelligence to optimize spray, eliminate ratio issues, improve yield, to help deliver quality results every time.

Core TPC



## HOW TO **ACTIVATE KATALYST: Set-up is Simple**

- 1 Install Core transfer pumps on your new Reactor 3 Elite proportioner
- 2 Turn on the machine and acknowledge



The Katalyst software ensures your system is operating using the most advanced features available so even first-time sprayers can achieve professional results.

#### **KATALYST PROVIDES FULL COMMUNICATION AND CONTROL**

- Communication with the Core pumps nearly eliminates two of the largest causes of off-ratio spraying
- Air in the fluid stream: With Katalyst the system will automatically shut you down when run out of material so air does not enter into the fluid stream
- Improperly feeding the Reactor with material: Katalyst automatically adjusts power to the pumps to always provide optimal material feed to the Reactor. e.g., helping to eliminate feed issues with cold materials
- · Communication with Xcelerator heated hoses allows for independent A and B hose heat adjustments and the option of automatic pressure balancing for improved yield



\* Standard and Pro models can upgrade hardware to activate Katalyst System Intelligence.

**CORE TRANSFER PUMPS XCELERATOR HEATED HOSES** 

## **CORE ELECTRIC TRANSFER PUMPS**

## **Powerful, Quiet, Smart**

Graco's revolutionary Core electric transfer pumps are designed to optimize material supply and minimize downtime. Quieter and less expensive to operate than traditional pneumatic pumps, the new electric pumps can communicate with the Reactor 3 to give you a fully-connected system. Reducing air consumption in your spray rig with electric feed pumps will allow downsizing the compressor, reducing weight, footprint and maintenance cost.

### C.RE

#### **NEW SUPPLY PUMP SHUTDOWN**

Senses when a drum is empty and automatically shuts down the transfer pumps and Reactor 3 proportioner before damage occurs, including air entering the system and that can compromise ratio.

#### **SMART SUPPLY**

The software automatically monitors and adjusts Reactor 3 proportioner inlet pressures to optimize material feed and on-ratio performance. Maintains inlet pressure between 80 – 200 psi — boosting power to the transfer pump's electric motors when needed. Achieve Smart Supply when using Core pumps with a Reactor 3 Elite model



PATENT PENDING

With our exclusive ProConnect technology, you can quickly disconnect the motor from the pump lower and easily transfer the pump from drum to drum... even in low ceiling height rigs. Paying for taller rigs or having to tip the drum to remove the pump is no longer necessary.

**TIP**: Have an extra pump lower installed on your rig to make changing drums even faster and cleaner.

#### **CONNECTIONS MADE EASY!**

Connecting your motor to the lower just got as easy as 1, 2, 3.



1. Loosen T-handle



2. Open Pump Clamp



3 Slide Flectric Moto





That's equivalent to reducing the sound in your rig from being as loud as a motorcycle to that of a car.

## PATENTED **HOSE CONNECTIONS THAT ARE** LIGHTWEIGHT AND ROBUST Graco's new electrical connectors are designed with the user in mind **Pin and Socket Connectors** • Male/Female connectors provide a strong, reliable electric connection **Gasket and O-Ring Seal** • Provides moisture-proof electrical connection

## **Faster to Heat, Lighter Weight, Improved Flexibility**

**XCELERATOR HEATED HOSES** 

Graco's Xcelerator heated hoses provide more options and control than ever. All Xcelerator hoses are designed to provide full independent A and B temperature control. This provides more precise pressure balancing and improved material yield. New robust construction provides longer life and reduced maintenance.

## **Xcelerator**

- **Keyed Feature** 
  - Unique keys on A and B connectors prevent incorrect connections

### **DESIGNED FOR SPEED AND RELIABILITY**

- Fully-independent A and B temperature control
- Internally heated and externally heated options
- · Internally heated hoses available in both 50 ft and 100 ft lengths: Minimizes fluid and electrical connections
- Optimized for Resistance Control Mode: Reduces maintenance and issues with no cables or sensors required








## 40% FASTER HEAT-UP TIME 40% MORE FLEXIBLE

### GRACO'S INTERNAL HEATED HOSE HAS THE SMALLEST. LIGHTEST WEIGHT CONNECTIONS IN THE INDUSTRY

The robust, compact design allows the heating element to enter/exit the fluid stream at each hose joint without adding significant size or weight.



- · Heating wire is located in hose ID for direct material contact and quick heating
- 2 Wire Seal Nut/Ferrule/0-ring/Bushing
  - These components allow the heating wire to transition out of fluid and provide a proper seal
- 3 Crimp Connector
  - Connects the heating wire to the multi-strand wire that allows the hose power to connect between hose joints



SPRAY FOAM PROPORTIONERS

SPRAY FOAM PROPORTIONERS

### **Standard – Spray Foam Proportioners & Packages**

#### **REACTOR 3 E-20**

6R310	Reactor 3, E-20, Standard, 7kW Heat	26R330	Reactor 3, E-30, Standard, 10kW Heat
SR310	Package: 50 ft ext heated hose, 10 ft whip	ESR330	Package: 50 ft ext heated hose, 10 ft whip
HR310	Package: 50 ft ext heated hose (qty 4), 10 ft whip	EHR330	Package: 50 ft ext heated hose (qty 4), 10 ft wh
R310	Package: 50 ft int heated hose, 20 ft whip	ISR330	Package: 50 ft int heated hose, 20 ft whip
IR310	Package: 100 ft int heated hose (qty 2), 20 ft whip	IHR330	Package: 100 ft int heated hose (qty 2), 20 ft will



### **Pro – Spray Foam Proportioners & Packages**

#### **REACTOR 3 E-20**

26R311	Reactor 3, E-20, Pro, 7kW Heat	26R331	Reactor 3, E-30, Pro, 10kW Heat
ESR311	Package: 50 ft ext heated hose, 10 ft whip	ESR331	Package: 50 ft ext heated hose, 10 ft whip
EHR311	Package: 50 ft ext heated hose (qty 4), 10 ft whip	EHR331	Package: 50 ft ext heated hose (qty 4), 10 ft whip
ISR311	Package: 50 ft int heated hose, 20 ft whip	ISR331	Package: 50 ft int heated hose, 20 ft whip
IHR311	Package: 100 ft int heated hose (qty 2), 20 ft whip	IHR331	Package: 100 ft int heated hose (qty 2), 20 ft whip
26R313	Reactor 3, E-20, Pro, 10kW Heat	26R333	Reactor 3, E-30, Pro, 15kW Heat
<b>26R313</b> ESR313	Reactor 3, E-20, Pro, 10kW Heat Package: 50 ft ext heated hose, 10 ft whip	<b>26R333</b> ESR333	Reactor 3, E-30, Pro, 15kW Heat Package: 50 ft ext heated hose, 10 ft whip
			, , ,
ESR313	Package: 50 ft ext heated hose, 10 ft whip	ESR333	Package: 50 ft ext heated hose, 10 ft whip



**Elite – Spray Foam Proportioners & Packages** 

#### **REACTOR 3 E-20**

26R312	Reactor 3, E-20, Elite, 10kW Heat	26R332
ESR312	Package: 50 ft ext heated hose, 20 ft whip, engine cable	ESR332
EHR312	Package: 50 ft ext heated hose (qty 4), 20 ft whip, engine cable	EHR332
ISR312	Package: 50 ft int heated hose, 20 ft whip, engine cable	ISR332
IHR312	Package: 100 ft int heated hose (qty 2), 20 ft whip, engine cable	IHR332

#### **REACTOR 3 E-30**

**REACTOR 3 E-30** 

**REACTOR 3 E-30** 

26R332	Reactor 3, E-30, Elite, 15kW Heat
ESR332	Package: 50 ft ext heated hose, 20 ft whip, engine cable
EHR332	Package: 50 ft ext heated hose (qty 4), 20 ft whip, engine cable
ISR332	Package: 50 ft int heated hose, 20 ft whip, engine cable
IHR332	Package: 100 ft int heated hose (qty 2), 20 ft whip, engine cable

### **Complete Elite Packages:**

Complete packages include Reactor Elite proportioner, Internally Heated Hoses and Core Pumps

#### **REACTOR 3 E-20**

CSR312	Package: Reactor E-20 Elite, 50 ft int heated hose,
	20 ft whip, engine cable, Core pump kit
0110040	Destar Desetes F 00 Fills 400 (Link besteld been

CHR312 Package: Reactor E-20 Elite, 100 ft int heated hose (qty 2), 20 ft whip, engine cable, Core pump kit

#### **REACTOR 3 E-30**

CSR332	Package: Reactor E-30 Elite, 50 ft int heated hose, 20 ft whip, engine cable, Core pump kit
CHR332	Package: Reactor E-30 Elite, 100 ft int heated hose (qty 2), 20 ft whip, engine cable, Core pump kit



## **Pro – Spray Foam Proportioners & Packages**

#### **REACTOR 3 H-30**

27R355	Reactor 3, H-30, Pro, 15kW Heat
ESR355	Package: 50 ft ext heated hose, 10 ft whip
EHR355	Package: 50 ft ext heated hose (qty 4), 10 ft whip
ISR355	Package: 50 ft int heated hose, 20 ft whip
IHR355	Package: 100 ft int heated hose (qty 2), 20 ft whip

#### **REACTOR 3 H-50**

27R375	Reactor 3, H-50, Pro, 20kW Heat, 230V
ESR375	Package: 50 ft ext heated hose, 10 ft whip
EHR375	Package: 50 ft ext heated hose (qty 6), 10 ft whip
ISR375	Package: 50 ft int heated hose, 20 ft whip
IHR375	Package: 100 ft int heated hose (qty 3), 20 ft whip
27R376	Reactor 3, H-50, Pro, 20kW Heat, 400V
<b>27R376</b> ESR376	<b>Reactor 3, H-50, Pro, 20kW Heat, 400V</b> Package: 50 ft ext heated hose, 10 ft whip
ESR376	Package: 50 ft ext heated hose, 10 ft whip



Elite – Spray Foam Proportioners & Packages

### REACTOR 3 H-30

27R357	Reactor 3, H-30, Elite, 15kW Heat
ESR357	Package: 50 ft ext heated hose, 20 ft whip
EHR357	Package: 50 ft ext heated hose (qty 4), 20 ft whip
ISR357	Package: 50 ft int heated hose, 20 ft whip
IHR357	Package: 100 ft int heated hose (qty 2), 20 ft whip

#### **REACTOR 3 H-50**

EHR377	Package: 50 ft ext heated hose (qty 6), 20 ft whip
ISR377	Package: 50 ft int heated hose, 20 ft whip
IHR377	Package: 100 ft int heated hose (qty 3), 20 ft whip
	D
27R378	Reactor 3, H-50, Elite, 20kW Heat, 400V
ESR378	Package: 50 ft ext heated hose, 20 ft whip
EHR378	Package: 50 ft ext heated hose (qty 6), 20 ft whip
ISR378	Package: 50 ft int heated hose, 20 ft whip
IHR378	Package: 100 ft int heated hose (gty 3), 20 ft whip

**27R377 Reactor 3, H-50, Elite, 20kW Heat, 230V**ESR377 Package: 50 ft ext heated hose, 20 ft whip

## **Complete Elite Packages:**

Complete packages include Reactor Elite proportioner, Internally Heated Hoses and Core Pumps

#### REACTOR 3 H-30

nenoron on oc			112/10/10/10		
CSR357	SR357 Package: Reactor H-30 Elite, 50 ft int heated hose, 20		Package: Reactor H-50 Elite, 230V, 50 ft int heated hose,		
	ft whip, Core pump kit		20 ft whip, Core pump kit		

CHR357 Package: Reactor H-30 Elite, 100 ft int heated hose (qty 2), 20 ft whip, Core pump kit

#### **REACTOR 3 H-50**

	20 ft whip, Core pump kit
CHR377	Package: Reactor H-50 Elite, 230V, 100 ft int heated hose
	(qty 3), 20 ft whip, Core pump kit
CSR378	Package: Reactor H-50 Elite, 400V, 50 ft int heated hose,
	20 ft whip, Core pump kit
CHR378	Package: Reactor H-50 Elite, 400V, 100 ft int heated hose
	(qty 3), 20 ft whip, Core pump kit





## DON'T FORGET TO CHOOSE YOUR GUN SEPARATELY WHEN ORDERING YOUR REACTOR

Fusion® FX Gun — The Smallest, Lightest, Best Balanced Gun Ever Built

For more information on additional gun options, see Fusion FX brochure

## FOR PART NUMBERS AND MORE DETAILS ON REACTOR 3 PROPORTIONERS:

Visit graco.com/reactor3 or ask your local authorized Graco distributor



graco.com/reactor3

POLYUREA PROPORTIONERS

POLYUREA PROPORTIONERS

### **Standard – Polyurea Proportioners & Packages**

#### **REACTOR 3 E-XP1**

ESR320	Package: 50 ft ext heated hose, 10 ft whip
EHR320	Package: 50 ft ext heated hose (qty 4), 10 ft whip
ISR320	Package: 50 ft int heated hose, 20 ft whip
IHR320	Package: 100 ft int heated hose (gty 2), 20 ft whip

26R320 Reactor 3, E-XP1, Standard, 10kW Heat

#### **REACTOR 3 E-XP2**

26R340	Reactor 3, E-XP2, Standard, 15kW Heat
ESR340	Package: 50 ft ext heated hose, 10 ft whip
EHR340	Package: 50 ft ext heated hose (qty 4), 10 ft whip
ISR340	Package: 50 ft int heated hose, 20 ft whip
IHR340	Package: 100 ft int heated hose (qty 2), 20 ft wh



## **Pro – Polyurea Proportioners & Packages**

#### **REACTOR 3 H-XP2**

27R365	Reactor 3, H-XP2, Pro, 15kW Heat
ESR365	Package: 50 ft ext heated hose, 10 ft whip
EHR365	Package: 50 ft ext heated hose (qty 4), 10 ft whip
ISR365	Package: 50 ft int heated hose, 20 ft whip
IHR365	Package: 100 ft int heated hose (gty 2), 20 ft whip

#### **REACTOR 3 H-XP3**

27R385	Reactor 3, H-XP3, Pro, 20kW Heat, 230V
ESR385	Package: 50 ft ext heated hose, 10 ft whip
EHR385	Package: 50 ft ext heated hose (qty 6), 10 ft whip
ISR385	Package: 50 ft int heated hose, 20 ft whip
IHR385	Package: 100 ft int heated hose (qty 3), 20 ft whip
27R386	Reactor 3, H-XP3, Pro, 20kW Heat, 400V
<b>27R386</b> ESR386	Reactor 3, H-XP3, Pro, 20kW Heat, 400V Package: 50 ft ext heated hose, 10 ft whip
ESR386	Package: 50 ft ext heated hose, 10 ft whip



## **Pro – Polyurea Proportioners & Packages**

#### **REACTOR 3 E-XP1**

26R321	Reactor 3, E-XP1, Pro, 10kW Heat
ESR321	Package: 50 ft ext heated hose, 10 ft whip
EHR321	Package: 50 ft ext heated hose (qty 4), 10 ft whip
ISR321	Package: 50 ft int heated hose, 20 ft whip
IHR321	Package: 100 ft int heated hose (qty 2), 20 ft whip

#### **REACTOR 3 E-XP2**

26R341	Reactor 3, E-XP2, Pro, 15kW Heat
ESR341	Package: 50 ft ext heated hose, 10 ft whip
EHR341	Package: 50 ft ext heated hose (qty 4), 10 ft whip
ISR341	Package: 50 ft int heated hose, 20 ft whip
IHR341	Package: 100 ft int heated hose (qty 2), 20 ft whip



### **Elite – Polyurea Proportioners & Packages**

#### **REACTOR 3 E-XP1**

26R322	Reactor 3, E-XP1, Elite, 10kW Heat
ZUNJZZ	neactor 3, E-AFT, Elite, TURW Heat

ESR322	Package: 50 ft ext heated hose, 20 ft whip, engine cable
EHR322	Package: 50 ft ext heated hose (qty 4), 20 ft whip, engine cable
ISR322	Package: 50 ft int heated hose, 20 ft whip, engine cable
IHR322	Package: 100 ft int heated hose (atv. 2), 20 ft whin, engine cable

#### **REACTOR 3 E-XP2**

26R342 Reactor 3 F-XP2 Flite 15kW Heat

LUITOTE	Hodotor o, E Ar E, Ento, Tokti Hodi
ESR342	Package: 50 ft ext heated hose, 20 ft whip, engine cable
EHR342	Package: 50 ft ext heated hose (qty 4), 20 ft whip, engine cable
ISR342	Package: 50 ft int heated hose, 20 ft whip, engine cable
IHR342	Package: 100 ft int heated hose (gty 2), 20 ft whip, engine cable



ISR367 Shown

### **Elite – Polyurea Proportioners & Packages**

#### **REACTOR 3 H-XP2**

27R367	Reactor 3, H-XP2, Elite, 15kW Heat
ESR367	Package: 50 ft ext heated hose, 20 ft whip
EHR367	Package: 50 ft ext heated hose (qty 4), 20 ft whip
ISR367	Package: 50 ft int heated hose, 20 ft whip
IHR367	Package: 100 ft int heated hose (gtv 2), 20 ft whip



ESH38/	Package: 50 It ext heated hose, 20 It whip
EHR387	Package: 50 ft ext heated hose (qty 6), 20 ft whip
ISR387	Package: 50 ft int heated hose, 20 ft whip
IHR387	Package: 100 ft int heated hose (qty 3), 20 ft whip
070070	Decetes O II VDO Flite COLWITTER 400V
27R378	Reactor 3, H-XP3, Elite, 20kW Heat, 400V
<b>27R378</b> ESR388	<b>Reactor 3, H-XP3, Elite, 20kW Heat, 400V</b> Package: 50 ft ext heated hose, 20 ft whip

27R387 Reactor 3, H-XP3, Elite, 20kW Heat, 230V

# EHR388 Package: 50 ft ext heated hose (qty 6), 20 ft whip ISR388 Package: 50 ft int heated hose, 20 ft whip IHR388 Package: 100 ft int heated hose (qty 3), 20 ft whip

### **Complete Elite Packages:**

Complete packages include Reactor Elite proportioner, Internally Heated Hoses and Core Pumps

#### **REACTOR 3 E-XP1**

CSR322	Package: Reactor E-XP1 Elite, 50 ft int heated hose,
	20 ft whip, engine cable. Core pump kit

CHR322 Package: Reactor E-XP1 Elite, 100 ft int heated hose (qty 2), 20 ft whip, engine cable, Core pump kit

#### **REACTOR 3 E-XP2**

CSR342	Package: Reactor E-XP2 Elite, 50 ft int heated hose,
	20 ft whip, engine cable, Core pump kit
CHR342	Package: Reactor E-XP2 Elite, 100 ft int heated hose (qty 2),

20 ft whip, engine cable, Core pump kit

#### **Complete Elite Packages:**

Complete packages include Reactor Elite proportioner, Internally Heated Hoses and Core Pumps

#### REACTOR 3 H-XP2

CSR367	Package: Reactor H-XP2 Elite, 50 ft int heated hos
	20 ft whin. Core numn kit

CHR367 Package: Reactor H-XP2 Elite, 100 ft int heated hose (qty 2), 20 ft whip, Core pump kit

#### **REACTOR 3 H-XP3**

CSR387	Package: Reactor H-XP3 Elite, 230V, 50 ft int heated hose,
	20 ft whip, Core pump kit
CHR387	Package: Reactor H-XP3 Elite, 230V, 100 ft int heated
	hose (qty 3), 20 ft whip, Core pump kit
CSR388	Package: Reactor H-XP3 Elite, 400V, 50 ft int heated hose,
	20 ft whin. Core numn kitt

CHR388 Package: Reactor H-XP3 Elite, 400V, 100 ft int heated hose (qty 3), 20 ft whip, Core pump kit





## DON'T FORGET TO CHOOSE YOUR GUN SEPARATELY WHEN ORDERING YOUR REACTOR

Fusion® PC Gun — A Perfect Rebuild in Seconds

For more information on additional gun options, see P&A brochure



Visit graco.com/reactor3 or ask your local authorized Graco distributor



graco.com/reactor3

2

**REACTOR 3 HOSES REACTOR 3 ACCESSORIES** 







#### **HOSE - SPRAY FOAM**

25P775	Whip: LP, 10 ft, 2000 ps
25P776	<b>Whip:</b> LP, 20 ft, 2000 ps

96B101	<b>Hose:</b> 3/8 in, External, LP, 50 ft, Blue Mesh, 2000 psi
96B125	<b>Hose:</b> 3/8 in, External, LP, 50 ft, RTD, Blue Mesh, 2000 psi
25P434 25P435	<b>Hose:</b> 3/8 in, Internal, LP, 50 ft, Xtreme-Wrap <sup></sup> , 2000 psi <b>Hose:</b> 3/8 in, Internal, LP, 100 ft, Xtreme-Wrap, 2000 psi

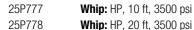
25P438	Hose: 3/8 in, Internal, LP, 100 ft, RTD, Xtreme Wrap, 2000 psi
96B102	Hose: 1/2 in, External, LP, 50 ft, Blue Mesh, 2000 psi
96B126	Hose: 1/2 in, External, LP, 50 ft, RTD, Blue Mesh, 2000 psi

Hose: 3/8 in, Internal, LP, 50 ft, RTD, Xtreme Wrap, 2000 psi



#### **HOSE – POLYUREA**

25P437







96B146

237776	WIIIP: HP, 20 II, 3000 psi
96B111 96B145	<b>Hose:</b> 3/8 in, External, HP, 50 ft, Blue Mesh, 3500 psi <b>Hose:</b> 3/8 in, External, HP, 50 ft, RTD, Blue Mesh, 3500 psi
25P534 25P535 25P537 25P538	<b>Hose:</b> 3/8 in, Internal, HP, 50 ft, Xtreme-Wrap, 3500 psi <b>Hose:</b> 3/8 in, Internal, HP, 100 ft, Xtreme-Wrap, 3500 psi <b>Hose:</b> 3/8 in, Internal, HP, 50 ft, RTD, Xtreme Wrap, 3500 psi <b>Hose:</b> 3/8 in, Internal, HP, 100 ft, RTD, Xtreme Wrap, 3500 psi
96B112	Hose: 1/2 in, External, HP, 50 ft, Blue Mesh, 3500 psi

Hose: 1/2 in, External, HP, 50 ft, RTD, Blue Mesh, 3500 psi

#### **HOSE ACCESSORIES**

18E175	Dual FTS Kit for Independedntly Heated Hoses
405470	V - 1 1 1/1 1/1

Xcelerator Xtreme Wrap 50 feet 18F176 18E177 Xcelerator Xtreme Wrap 100 feet



#### **CORE TRANSFER PUMPS**

26D004	E1 Transfer Pump
26D005	E1 PKG: two pumps, Transfer Pump Controller, CAN cable
26D006	E1 PKG: two pumps, Transfer Pump Controller, CAN cable, fluid hoses
26D277	E1 PKG: two pumps, Transfer Pump Controller, CAN cable, fluid and air hose

26D000 **TPC:** Transfer Pump Controller (TPC)

273295 **T4/Core:** Pump Lower, Carbon Steel (Bung adapter not included)



#### **T4 TRANSFER PUMPS**

26D001	T4 Pump
26D002	T4 PKG: two pumps, fluid hoses
26D003	T4 PKG: two pumps, fluid and air hoses
273295	T4/Core: Pump Lower, Carbon Steel, (Bung adapter not included)
2003965	T4/Core: Pump Lower, Carbon Steel, (Bung adapter and clamp included)
25B395	Kit: Bung Adapter, 2 in, EZ Removal



#### KITS TO UPGRADE STANDARD AND PRO MODELS

18E212	Kit: Reactor 3, Ratio Assurance
18E246	Kit: Strainer, Reactor 3, Pair, Pro
18E247	Kit: Strainer, Reactor 3, Pair, Elite
18E248	Kit: Sensors, Inlet, Temperature, Pressur
255148	Kit: Large Recirculation Valve Set



#### REACTOR CONNECT KITS

18E242	Reactor Connect Kit: USA and Mexico, CAT-M, GPS
18E245	Reactor Connect Kit: Canada, CAT-1, GPS
18E244	Reactor Connect Kit: Var. Countries, CAT-M, GPS
18E243	Reactor Connect Kit: Var. Countries, 3G, GSM, GPS
18E211	Kit: R3,Remote Mount Bracket

#### **ACCESSORY KITS**

18E154	Kit: Reactor 3, Air Manifold
20A677	Kit: Reactor 3, Engine CAN, Harness
20A676	Kit: Reactor 3, Light Tower

18D314PKG ADM: Touchscreen screen protectors, 10 pack

25T859 Kit: TSL, bottle, (1 qt) 24M174 Kit: Drum level dip sticks



### **ADD CORE TRANSFER PUMPS TO ANY REACTOR 3**

A Complete System Fully-Connected From Drum to Gun

For more information on transfer pump options, see P&A brochure

### FOR PART NUMBERS AND MORE DETAILS **ON REACTOR 3 ACCESSORIES:**

Visit graco.com/reactor3acc or ask your local authorized Graco distributor



graco.com/reactor3acc



## **OUR BRAND PROMISE TO YOU**

Since 1926, innovation, quality and A+ Service have been at the centre of Graco.

## **Experience Innovation**

Our focus on innovation results in products and equipment that lead the industry with technologically-advanced features, pioneering design, high performance and unparalleled reliability. In short, innovation is how you get better products!

## **Building Quality**

You're investing in high-quality products built to last for years of reliable service. Moreover, we partner with our customers to better understand how you're deploying our products in the field, then use your experiences to improve performance and durability.



## A+ service, every time

You'll see A+ Service in action when you contact any of our support services options no matter where you are in the world. We'll listen to your situation and work methodically to resolve it as quickly as we can. We are guided by a mindset of integrity and a customer service view centred on collaboration and relationships, not transactions.



We're here to answer questions and help address your needs:

www.graco.com/contact

Graco is certified ISO 9001.